

Framework for Learning from Home – Early Stage 1, Term 3 Week 8

You will need help from a parent/carer. Show each completed activity to your parents so they can check it and/or help you post it on Seesaw.

	Monday 30.08.21	Tuesday 31.08.21	Wednesday 01.09.21	Thursday 02.09.21	Friday 03.09.21
Task	Can you make your bed?	Can you pack your toys away after you use them?	What act of kindness can you do for a family member today?	Can you help set the table for dinner?	Can you help a family member today?
Session 1	Guided Reading	Guided Reading	Guided Reading	Soundwaves	Guided Reading (in2era)
	(in2era) Choose a book from in2era from your level to read to a family member. Website: www.in2era.com.au Log in: hurstville	(in2era) Re read yesterday's book and then choose a new book from in2era to read to a family member. Website: www.in2era.com.au	(in2era) Choose a book from in2era from your level to read to a family member. Website: www.in2era.com.au Log in: hurstville	Today's sound is 'zz/s' for 'buzz' and 'was'. Listen to the chant on seesaw. Explore the sound 'zz/s' on Soundwaves kids. www.soundwaveskids.c	Re read Wednesday's book and then choose a new book from in2era to read to a family member. Website: www.in2era.com.au Log in: hurstville Password:
	Password: hurstville Choose a game to play. Soundwaves	Password: hurstville Choose a game to play. Soundwaves Today's sound is 'll'. Listen to the chant on Sound Waves	Password: hurstville Choose a game to play. Soundwaves	om.au Complete the matchup: word beginnings and	hurstville Choose a game to play. Soundwaves
	Today's sound is 'll' for 'bell'. Listen to the chant on Soundwaves. Explore the sound "Il" on		Today's sound is 'zz/s' for 'buzz' and 'was'. Listen to the chant on seesaw.	endings worksheet (attached). English Fill in the missing letters	Today's lesson will be a revision lesson. Explore all the sounds we have learnt, their chant and action.



Monday 30.08.21	Tuesday 31.08.21	Wednesday 01.09.21	Thursday 02.09.21	Friday 03.09.21
Soundwaves kids.	Explore the sound "II" on Soundwaves kids.	Explore the sound "zz/s" on Soundwaves kids.	to make up the focus fox words. You may look at	Click on this link and press 'all sounds'
www.soundwaveskids.c om.au	www.soundwaveskids.c	www.soundwaveskids.c	the words if you need help! will, bell, buzz,	https://online.fireflyeducation .com.au/program/soundway
Complete the student book activity either by telling your parents the	Complete the matchup: word beginnings and	Complete the student book activity either by	was, has, horse wi	esf/graphemes/unit/1/soundi nfokit
answers or completing the worksheet.	endings worksheet (attached).	telling your parents the answers or completing	b e b _ z _	English Focus fox words: will, bell,
English		the worksheet.	_a_	buzz, was, has, horse
This week's focus fox	English	English	h_s	
words are: will, bell, buzz, was, has, horse	Your focus fox words are: will, bell, buzz,	Your focus fox words are: will, bell, buzz, was, has, horse	h s e	Write three different sentences using a different
Can you bubble write and colour your focus fox words?	was, has, horse Can you count the letters in each focus fox	Can you find sticks, leaves, pasta,	Practise reading these words to a family	focus fox word in each sentence. Circle the focus fox word you have used.
Watch the Seesaw video on 'Chance' Mrs. Smith's mum's horse.	word and then write them from smallest to biggest?	playdough, pegs etc to make your focus fox words?	member. Library zoom lesson with Mr Philpott	Read your sentences to a family member.
Colour the picture of Chance and match the labels to its body parts.	Watch the Seesaw video on 'Chance' Mrs. Smith's	Look at the pictures on Seesaw showing us	Write a sentence or more about some	Science
Tell your parent/carer what Chance looks like.	mum's horse. Write a sentence or two	'Where Chance lives.' Write a sentence or two	interesting facts on Chance.	Food/Farm to table
Write a sentence or more about what	explaining what Chance like to eat and drink.	explaining where Chance lives.	E.g Chance	You have learnt that humans need food and
Chance looks like.		E.g Chance lives	He	water to survive. Food is grown on farms by farmers,
Remember to use as many adjectives as you can. Adjectives are	E.g Chance likes to eat and	He has Chance likes	Draw a picture to match	but the food needs to get to the shops for us to buy. But how does it get there?

	Monday 30.08.21	Tuesday 31.08.21	Wednesday 01.09.21	Thursday 02.09.21	Friday 03.09.21
	describing words like black, big, soft and fluffy. E.g Chance is a pet horse. He has Chance has	He drinks Draw a picture to match your sentence.	Draw a picture to match your sentence.	your sentence.	Watch the video clip below to see how apples get from the farm to the shop for us to buy. https://m.youtube.com/watch?v=Ff1ecYv24-E Add Linda's worksheet
Break	Break (30 mins)	Break (30 mins)	Break (30 mins)	Break (30 mins)	Break (30 mins)
	Eat & Play	Eat & Play	Eat & Play	Eat & Play	Eat & Play
Session 2	Fractions Watch 'Seeing Symmetry' by L. Leedy https://www.youtube.c om/watch?v=F_ljZ In last week's maths lesson, we learnt about the fraction, half. Some shapes, objects and pictures are the same on both sides. That means they are symmetrical. Can you draw the other half of the cupcake? Then decorate it so it is	Mathematics - Fractions Watch Ernie's Half Eaten Sandwich https://www.youtube.com/watch?v=bo_svGP-iO4 Sort the shapes into equal and unequal Halves. Is it a fair share?	Maths – Fractions of a collection Use the 'think boards' uploaded to Seesaw to show all of the information you have learnt about halves, quarters and eighths. Please remember to look at the examples to help you. Wellbeing Wednesday Here are some activities you can do for Wellbeing Wednesday. Remember,	Mathematics 3D Objects objects in your home? Can you find: Some cube shaped objects? Some sphere shaped objects? Some rectangular prism	Mathematics 3D Objects Watch 3D Shapes for Children https://www.youtube.com/watch?v=Zpq1GgDNygk 3D Shape Hunt Outside Look out your window, stand on your balcony or go

Monday 30.08.21	Tuesday 31.08.21	Wednesday 01.09.21	Thursday 02.09.21	Friday 03.09.21
the same on both sides. Challenge: Can you complete the other half of the ladybird? Make sure the same on both sides, so it is symmetrical. Then colour it in neatly. Practice counting by 5s. Watch The Counting by 5s Song: Counting Songs: Scratch Garden https://www.youtube.ccom/watch?v=EemjeA2 Djjw Optional: Play some games on iMaths Kids www.imathskids.com.au Student login: some685	Complete the worksheet - Equal and Unequal. Colour the shapes that show two equal parts and display them under the word equal. Draw coloured dots on the unequal shapes. Then cut and paste these shapes under the word unequal. Practice counting by 5s. Watch The Counting by 5s Song: Counting Songs: Scratch Garden https://www.youtube.com/watch?v=EemjeA2	if you have a brother or sister at Hurstville Public School, these activities will be the same and you can do them together. Do 15 minutes of stretching or yoga – e.g., Cosmic Yoga or YouTube Yoga for Kids https://www.youtube.com/user/cosmickidsyogahttps://www.youtube.com/watch?v=X655B4ISakg	shaped objects? Some cylinder-shaped objects? Some cone shaped objects? Draw and label what you have found Watch 3D Shapes Song https://www.youtube.com/watch?v=guNdJ5 MtX1A Play some games on iMaths Kids www.imathskids.com.au Student login: some685 Physical Education Let's Get Active Throwing Skills https://vimeo.com/419 847269	outside. What 3D shapes can you find in the environment? Draw or write about some of the things you see. Complete worksheet Match 3D Objects Watch 3D Shapes I Know https://www.youtube.com/watch?v=2cg-Uc556-Q Optional: Play some games on iMaths Kids www.imathskids.com.au Student login: some685 Physical Education Let's Get Active
	<u>Djjw</u> Optional:			Cosmic Yoga https://www.youtube.com/ watch?v=KAT5NiWHFIU&

	Monday 30.08.21	Tuesday 31.08.21	Wednesday 01.09.21	Thursday 02.09.21	Friday 03.09.21
		Play some games on iMaths Kids www.imathskids.com.au Student login: some685			ab_channel=CosmicKids Yoga
Break	Break (1 hour)	Break (1 hour)	Break	Break (1 hour)	Break (1 hour)
	Eat & Play	Eat & Play		Eat & Play	Eat & Play
Session 3	Community Language	Singing and Dancing on zoom The Kindy teachers will invite you on zoom for a fun filled afternoon of singing and dancing. If you are unable to join on zoom you can sing along to some of your own songs or go to ABC iview and watch one episode of Playschool. https://iview.abc.net.au/video/CH1812H016S00	Wellbeing Wednesday Do a jigsaw puzzle, sudoku or crossword. Watch something that makes you laugh, then share this with a friend or family member.	Creative Art Have fun drawing this cute cartoon horse! Your teacher can't wait to see it. https://m.youtube.com/watch?v=laVebaRmKdA	Father's Day Card Can you make a Father's Day card for your Daddy, Grandfather or Uncle? 1. Choose a card and a bookmark from the attached templates. 2. Print out your chosen card and bookmark. 3. Colour them in very neatly. Remember to stay inside the lines and change your colours. Please take your time!

Monday 30.08.21	Tuesday 31.08.21	Wednesday 01.09.21	Thursday 02.09.21	Friday 03.09.21
			Or alternatively, you can make a horse using items you have around your house such as paper towel rolls, tissue boxes, paper plates, textas, cotton balls etc. Be as creative as you like!	4. Get a lead pencil and carefully write inside the card. For example: To Daddy Happy Father's Day Love 5. Remember to give your card to your Daddy, Grandfather or Uncle on Sunday, 5th September!



Colour the letters for in each List Word.

L.		11
n	e	ы.
-	_	
	781	
т	18	
	991	

will doll

dull

2 Draw a line from the word to the picture.



3 Finish the sentences with words from the follipop that rhyme with the underlined words.

Meg has cut her _____

The dog is on the _____

Jack and Jill went up the ____

I will sell the _____.





Colour the letter or letters for @res in each List Word.

azz buzz fizz

has was

2 Say the sound for the sound box. Circle the pictures that end with this sound.



3 Say the name of each picture. Listen for the sound at the end of the word. Circle the letters we can write for this sound



ST CHIE	F SET GMIII	FETCHIII	F (SEE CHIE)
be		lo	t
wi	F € □ GMEN	og	F∰ GHID
_ock	F∰T GMEN	we	r@Iceno
_ong	r © ⊒ GMIN	ell	f
la	d	rgigami	h
O	r@anes d	et	r ۩ Cares

± G → Cwet	F (Z → GME)	E (Q==) CM93	r@=lowe
dog_	_ S	uzz	b
ZQ	р	uzz	f
ze	_ <u>d</u>	zi	ng
zi	p p	izz	f
ZO	- g	azz	j
zi	9	pig	S

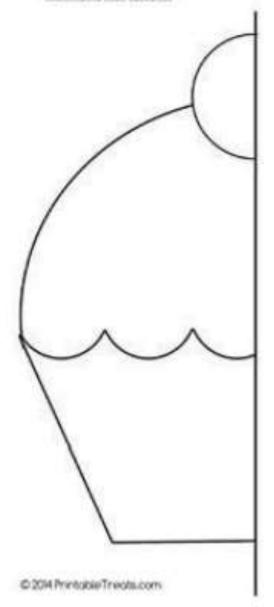
	AM.	22	351.1	0.50	QD.
	112.27	LINE.	C257	483	u
April 198	IV.	er e	-	-	

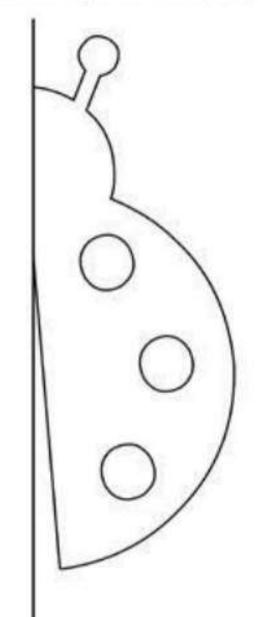
None:	
Finish the drawing around the	line of symmetry.

THE CALLED


None:				_
			/ .	100

Finish the drawing around the line of symmetry.

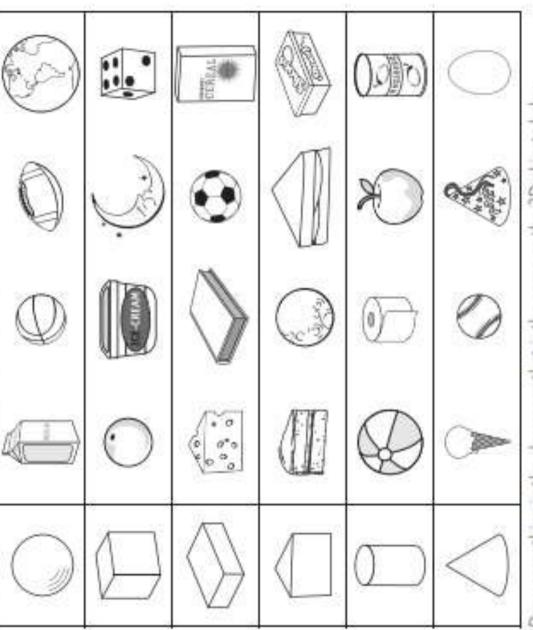





© 2014 Providable Treats.com



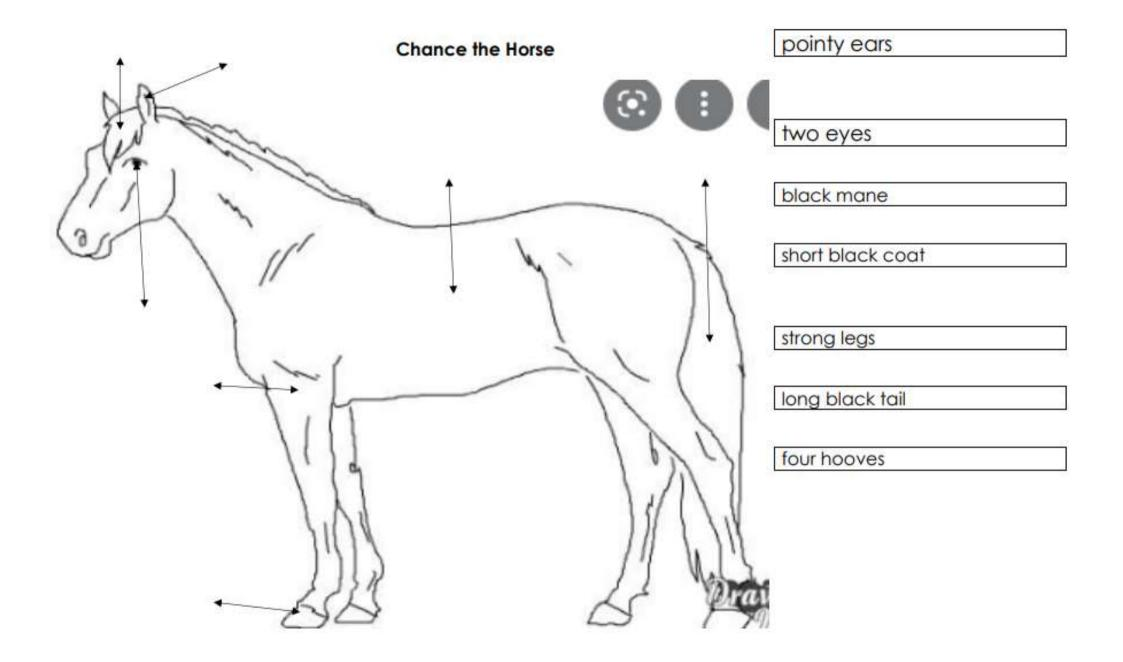
Orde the pictures in each row to match the 3D object.



the 3D objects below. is the Draw something in the



Name Equal Parts NOT EQUAL **EQUAL**




Father's Day bookmark colouring










Father's Day bookmark colouring









Happy Father's Day MY NUMBER

