

Framework for Learning from Home – Year 2 T3 W10 13th – 17th Sept

You will need help from a parent/carer. Show each completed activity to your parents so they can check it and/or help you post it on Seesaw. Remember to have regular breaks throughout the day for crunch and sip, recess and lunch, stretching and moving throughout the house in between activities. Please remember to take care with your work and present it neatly.

	Monday 13/9	Tuesday 14/9	Wednesday 15/9	Thursday 16/9	Friday 17/9
Morning Literacy	Spelling- Soundwaves- Unit 28. The sounds this week are 'y' and 'u' as in yoo, e.g., yoyo and 	 <u>Reading:</u> Visit <u>https://in2era.com.au/home</u> Username: hurstville Password: hurstville Choose a <u>picture book or</u> <u>a book at your level</u> and read for enjoyment. Try to aim for 10-20 minutes of reading. <u>Independent Writing Task</u> Independently write a persuasive text to answer: Are bugs the perfect pet? 1. Use high modality for your statement of opinion. 2. Use sequence sentence openers for your arguments. 3. Use a conclusion sentence opener for your conclusion. 	Spelling – Segmenting Sounds Find the segmenting tool on the soundwaves website and work out how many sounds each word has and which letters match. Www.soundwaveskids.com. au Access code: puff231	Spelling - TextbookWe have uploaded the first page of Unit 28 from the Soundwaves textbook. Complete the activities. Do the first page ONLY.Image ONLY.In the story, the new friends Willy and Hugh went to the Zoo and the Library. Choose another location where they might go and create your	Spelling - Textbook We have uploaded the second page of Unit 28 from the Soundwaves textbook. Complete the activities. Do the second page ONLY Image: Spelling - Textbook Image: Spelling - Textbook

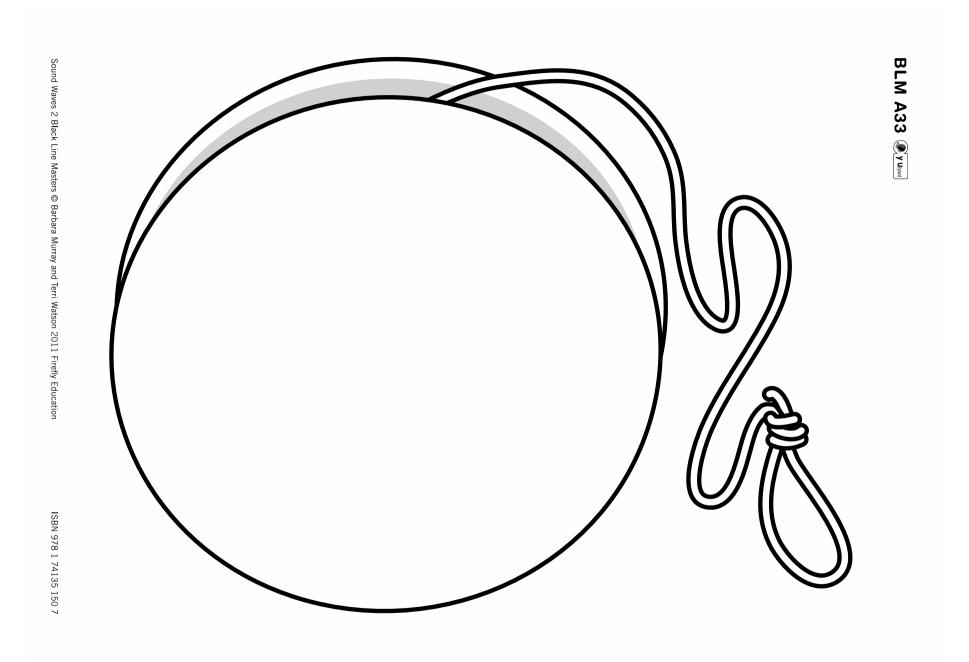


10-20 minutes	of reading.			What is Willy thinking? Write a	own additional page to	Reading- Visit
Persuasive W Re-view the bo Pet' by Margie https://www.yo h?v=eWa63fko Re-read your t with examples Under the title Topic Sentenc	<u><i>I</i>riting</u> ook 'The Perfect Palatini <u>outube.com/watc</u> <u>ck8g</u> topic sentences from yesterday. 'Sequencing ces', use this nce openers for	Title Introduction/ Statement of Opinion Argument 1 Argument 2 Argument 3	Are bugs the perfect pet?	Look at the picture of Willy and Hugh. What do you think they might be saying to each other. Write a sentence for Willy and a sentence for Hugh in the speech bubbles.	add to the book. For example. They might go to the beach, the movies, the acquarium or a location of your choice. Draw a picture of Willy and Hugh at the location and write a sentence or two about what they are doing.	https://in2era.com.au/hom e Username: hurstville Password: hurstville Choose a <u>picture book</u> or a book at your <u>level</u> and read for enjoyment. Try to aim for 10-20 minutes of reading.
1.Strong Argument 2. Weak	Firstly, First, First of all, In the first place, One reason is, To begin with, Secondly,	Conclusion Upload your w SeeSaw.	vriting to	Specer Dubbles.		
Argument 3.Strongest Argument	Next, Also, Furthermore, Moreover, In addition, A further point, Thirdly, Finally, Lastly,					
you can keep pet. Next , a <u>bug d</u> a	<u>n't too loud</u> so it as a secret <u>pesn't scratch</u> so ⁄ carry it in your					

	<i>Finally</i> , <u>a bug isn't too big</u> so you can take it everywhere with you. Upload your writing to SeeSaw.				
Break	Break	Break	Break	Break	Break
Middle	Maths – Patterns and	Maths – Patterns and	Maths – Patterns and	<u>Maths – Volume</u>	<u>Maths – Volume</u>
Maths	Algebra Sometimes, we need to calculate the missing number in a number sentence. This means we need to use our knowledge of addition and subtraction to help us find our answer. For example: $35 - _ = 10$ Your job is to find the missing number in each subtraction number sentence. Complete the activity uploaded to Seesaw. iMaths- Go to the games section and choose a game to play. <u>www.imaths.com.au</u> <i>Access code</i> : tent495	Algebra Your job is to find the missing number in each subtraction number sentence. Complete the activity uploaded to Seesaw. iMaths- Go to the games section and choose a game to play. <u>www.imaths.com.au</u> Access code: tent495	Algebra Create three different <u>subtraction</u> number sentences with a missing number. For example: 40 = 30 27 = 10 35 = 15 Please remember to look at the examples to help you. Wellbeing Wednesday Wellbeing Wednesday *Create a beautiful spring artwork. Spring has sprung! Which means flowers are blooming, birds are singing butterflies are flapping and bees are buzzing. Draw, paint, collage, or create a spring artwork. Look at the examples attached for ideas. There is lots of colour in spring so be sure to make your artwork	Click on the video in Seesaw to watch the lesson on volume. Volume is the amount of space occupied or enclosed by a solid shape 1. a) Circle the object with the largest volume. b) Order the objects in volume order from smallest to largest. 2. Draw the volume level on each of the bottles. 3. Find 4 objects around your house/classroom and take a photo of each. Order them from largest volume to smallest volume. iMaths- Go to the games section and choose a game to play. <u>www.imaths.com.au</u> <i>Access code</i> : tent495	Click on the video to watch the lesson on volume. Volume is the amount of space occupied or enclosed by a solid shape. Today you are looking at the volume of different shapes by counting how many cubes that shape is made up of. 1. Calculate each shapes volume by counting how many cubes were used to construct it. Write your answer next to the number of cubes. 2. Challenge page! Calculate each shapes volume by counting how many cubes were used to construct it. Write your answer under the shapes. Remember- not all cubes are shown! iMaths- Go to the games section and choose a game to play. <u>www.imaths.com.au</u> <i>Access code</i> : tent495

			lovely and bright.		
Break Aftern oon	Break Join your library zoom with Miss Wadley <u>if you can!</u> The details of these zooms are in your seesaw class. Community Language Please complete today's activity from your community language teacher.	Break Geography – Listen to Ms Wadley read the next section of 'Are We There Yet?' Grace's family go to Sydney, our home. They do some exciting things like go to Sydney Harbour and watch the fireworks over the Sydney Harbour Bridge. List some of your favourite places to go in Sydney, or your favourite things to do in Sydney. Draw some pictures next to your words.	Break Wellbeing Wednesday *Go for a walk with a family member. *Make a paper aeroplane and see how far you can fly it. Ideas can be found at this link: https://www.youtube.com/w atch?v=54noZe-0B1c	Break Science: Earth and Space Reduce, Reuse, Recycle Watch the video on recycling (on Seesaw) explaining why it is important to recycle and then complete the two activities. These are uploaded on Seesaw for you to complete.	Break PDHPE This is our 8 th week of Got Game. Watch the video below for some Home Sport Skills on Cricket and Rugby League with Ben. https://www.loom.com/sh are/cba37524cfaf48539cb 64358f980a82b

	Week 10 Unit 28 Spelling Words												
yes	year	few	cube	Sight Words									
yet	yard	knew	tube	read									
you	yellow	new	cute	thirteen									
your	yucky	use	you'll	were fourteen									
you're	yummy	used	you've	Sunday									



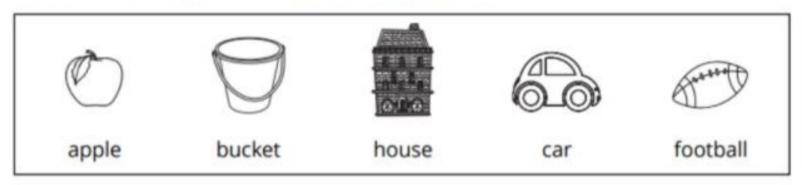
yellow	5 Write th knew		3 Write th the letter one box	2 Colour t	1 Underli not in th	List Words yes yet you your your you're	Unit
v you	Write these words in correct alphabetical order in each row knew use cute year	yet yard your	• • • • • • • • • • • • • • • • • • •	Colour the yacht yellow if you hear view in the word you year baby yummy y yucky funny why your	ne the letter ne sound bo:	year yard yellow yucky yummy	
	n correct al		n the boxes. for each sou	funny	r or letters fa x, write ther	few knew new use used	Y U (yoo)
yam	alphabetical c cute		und in 4	baby why	or ©yu ‱ ir n with a wo	cube tube cute you'll you've	
yippee	order in eac year	cube tub tube	Colour the ★ We some of two sou cub	yummy yummy	rd example	Letters	уоуо со
	h row. few	new grew use	words if you times write u_e unds 1000 , as in few	d. yellow you're	Underline the letter or letters for () <u>y</u> <u>u</u> _{mod} in each List Word. If any of these are not in the sound box, write them with a word example in the box above.	s Words	computer
yummy	new	v cute v hug huge	hear(cry myself	of these are oove.		

6. esud 12. eolywl	5. esu 11. wekn	4. uyo're 10. aydr "	3. beut 9. wen	2. uyo 8. wyleol	1. sye 7. dyra	8 Unjumble these words. Join the dots in the order of these words.	Do you know where	forgotten the present.	miss the party food.	going to be late for the party.	you are you have	 7 Write the contractions for the following words. Finish the sentences with these contractions. → Go to Helpful Hint 13. 	tube yellow	cute used		Venr
• you	yes	• new				der of these wo	— got to go?	esent.	ood.	for the po	уо		you've	you'll		voure
tube	used	yard			yellow •	rds.	joɓ			arty.	you will		<@	_	ר 	rD
you ['] re	use	knew •									-					

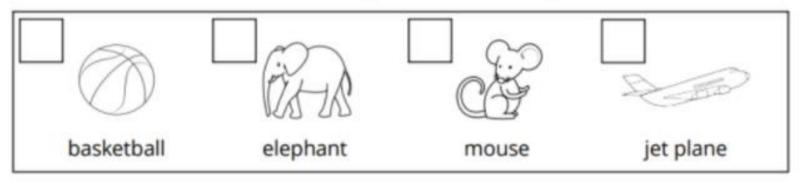
Volume

Volume is the amount of space occupied or enclosed by a solid shape.

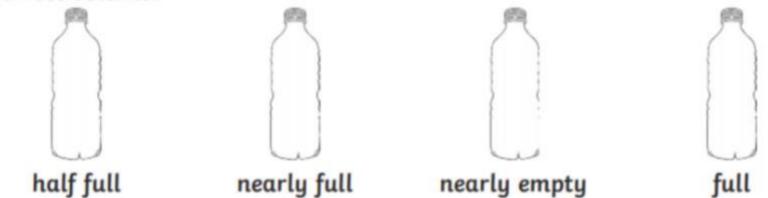
1. Circle the object below with the largest volume.



Number the objects below in ascending order. Write a 1 beside the object with the smallest volume, through to a 4 for the largest volume.



Can you draw a line on each container to show the water level at the correct volume?



Volume Lesson 2

Calculate each shapes volume by counting how many cubes were used to construct it. Write your answer next to the number of cubes

